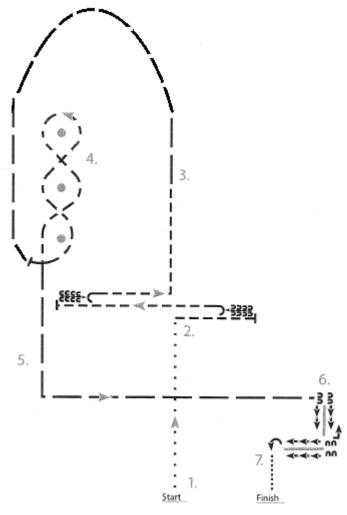
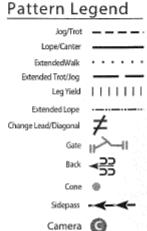
## ISHSA FALL DOUBLE POINT

### **Walk Trot Ranch Riding**

Show Date: September 24th



- 1. Extended walk toward middle of arena 2. Trot in dry work line. Stop, back up then rollback at the trot once each way, Turning away from the exit gate each time, then trot towards center of arena
- 3. Extended trot down center, around the corner, and down the side of arena
- 4. Resume normal trot and trot serpentine
- 5. Extend the trot and trot square corner left towards side pass
- 6 Sidepass right, turn left 90 degrees. Sidepass left. Turn left another 180 degrees.
- 7. Walk to exit.

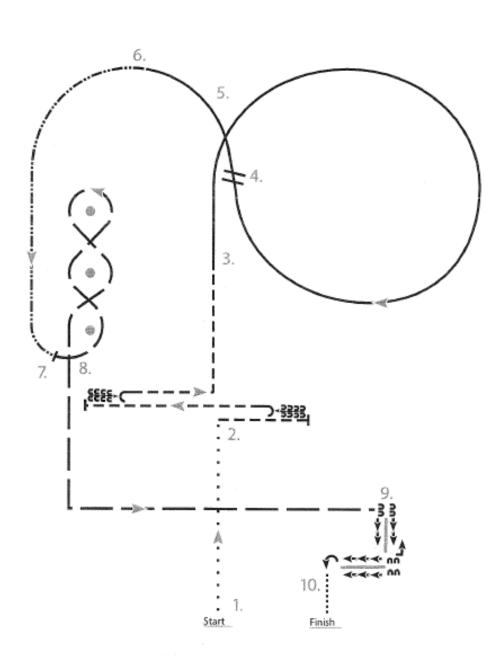


Pattern Provided by: **Show Management** 

# ISHSA FALL DOUBLE POINT

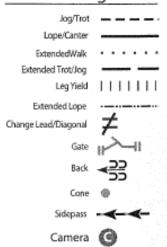
### **Ranch Riding**

Show Date: September 24th



- Extended walk toward middle of arena .
- Trot in dry work line . Stop, back up then rollback at the trot once each way, turning away from exit gate each time, then trot towards center of arena .
- 3. Right lead lope.
- 4. Change leads .
- Continue left lead around corner.
- Extended lope down arena and around the corner.
- Stop and hesitate briefly.
- Extended trot through serpentine, then extended trot down arena, and around corner as shown
- Sidepass right, turn left 90 degrees, sidepass left. Turn left another 180 degree turn
- 10. Walk to exit .

#### Pattern Legend



Pattern Provided by: Show Management